NINAIDEVI SHIKSHAN PRASARAK MANDAL'S SHRI.SHIVAJIRAO DESHMUKH SHIKSHANSHTRA (B.ED. & M.ED.) MAHAVIDHYALAYA, RED-SHIRALA

Recognized by NCTE and affiliated to Shivaji University Red-Shirala, Tal-Shirala, Dist-Sangli Pin Code : 415408 *Email*:principal.ssdeducation@gmail.com, 8605011003, 9881925693 www.ninaideviedu.org



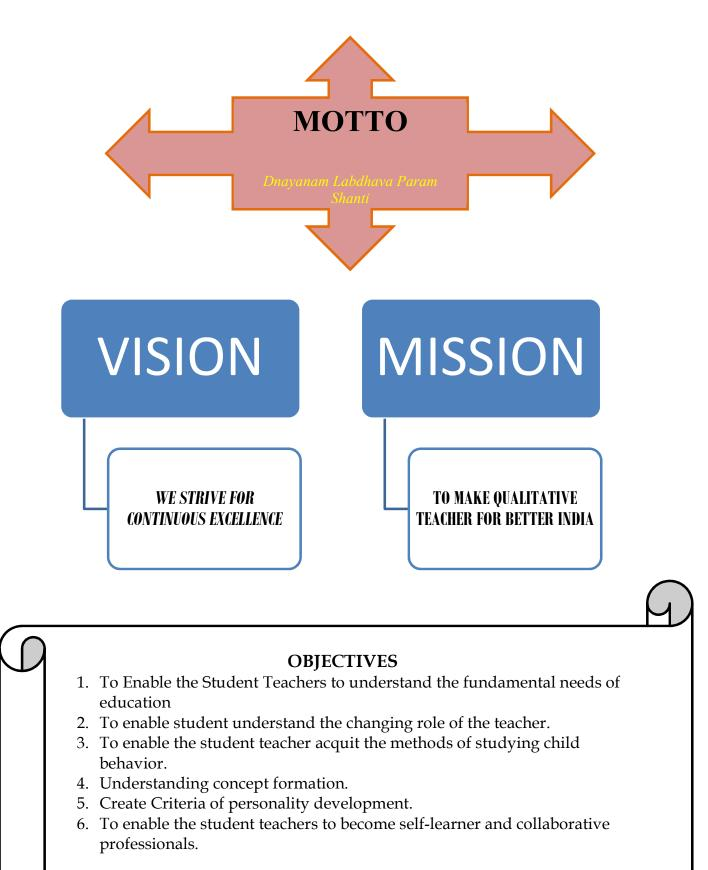
NAAC Accreditation 2015

SELF STUDY REPORT

SUBMITTED TO

NATIONAL ASSESSMENT AND ACCREDITATION COUNCIL

(NAAC)



A. Profile of the Institution

3. For communication :

1. Name and address of the institution:

Shri.Shivajirao Deshmukh College Of Education (B.Ed.& M.Ed.),Red-Shirala

2. Website URL :

8605011003,9881925693

www.ninaideviedu.org

Office

Name	Telephone	Fax No	E-Mail Address
	Number with		
	STD Code		
Principal		02345	prof.vvsawant@gmail.com
Dr.Sawant V.V.	9881925693	272211	principal.ssdeducation@gmail.com
Self- appraisal Co-ordinator Shri.Jadhav P.V .	9657811919	-	prashant_jadhav005@rediffmail.com proprshant@gamil.com
Self - appraisal Co-ordinator Shri.Jadhav S.S. Smt.Patil M.S .	9657039945 8600898275	-	prosandyjadhav@gmail.com memegha88@gmail.com

Residence

Name	Telephone	Mobile Number
	Number with	
	STD Code	
Principal	0231-2697970	8605011003
Dr.Sawant V.V.		
Self- appraisal		
Co-ordinator Shri.Jadhav P.V.	02342-252689	9657811919
Self - appraisal		
Co-ordinator	-	
Shri.Jadhav S.S.	0217-2606162	9657039945
Smt.Patil M.S.		8600898275

4. Location of the Institution:		
Urban Semi-urban Rural Tribal		
Any other (Hilly & Backward) \checkmark		
5. Campus area in acres:6. Is it a recognized minority institution? Yes		05 No √
7. Date of establishment of the institution:	MM	YYYY
Month & Year	07	2008

8. University/Board to which the institution is affiliated:

Shivaji University, Kolhapur

9. Details of UGC recognition under sections 2(f) and 12(B) of the UGC Act.

	Month	1 & Year
2f	MM	YYYY
	-	-

Month & Year



10. Type of Institution

- a. By funding i. Government
 - ii. Grant-in-aid
 - iii. Constituent



	iv. Self-financed	\checkmark
	v. Any other (specify and indicate)	
b. By Gender	i. Only for Men	
	ii. Only for Women	
	iii. Co-education	
c. By Nature	i. University Dept.	
	ii. IASE	
	iii. Autonomous College	
	iv. Affiliated College	\checkmark
	v. Constituent College	
	vi. Dept. of Education of Composite	
	College	
	vii. CTE	
	Viii. Any other (specify and indicate)	
11. Does the University / State F	Education Act have provision for autonomy?	

	Yes		No	
If yes, has the institution applied for autonomy	?			
	Yes	_	No	-

Sl.	Level	Programme	Entry	Nature of	Duration	Medium of
No.		/ Course	Qualificati	Award		instruction
			on			
				Certificate		
i)	Pre-primary			Diploma		
				Degree		
	Drimory/			Certificate		
ii)	Primary/ Elementary			Diploma		
	Licificitiary			Degree		
	Secondamy/			Certificate		
iii)	Secondary/ Sr. secondary			Diploma		
	SI. Secondary	B.Ed.	Graduate	Degree	1 Year	Marathi
iv.				Diploma		
	Post Graduate	M.Ed.	Graduate	Degree	1 Year	Marathi
v.				Certificate		
	Other			Diploma		
	(specify)			Degree		

12. Details of Teacher Education programmes offered by the institution:

(Additional rows may be inserted as per requirement)

13. Give details of NCTE recognition

(for each programme mentioned in Q.12 above)

Level	Programme	Order No. & Date	Valid upto	Sanctioned Intake
Pre-primary				
Primary/Elementary	D.T.Ed.	WRC/5-6/101 ST /2007/27907 Dt.29.1.2008	Continue	50
6 I (B.Ed.	Old Order :WRC/5-6/92/2006 dt-28.12.2006APW02934/123388	Continue	100
Secondary/ Sr.secondary		Revised order : WRC/APW02934/123388/138069 Dt.28.05.2015 Dt.28.05.2015		
Post Graduate	M.Ed.	WRC/5-6/106 th /2008/40431 Dt.29.8.2008	Continue	25
Other (specify)	D.S.M.	Rag.No.71201 YCMOU,Dt.08.07.2010	Continue	60

(Additional rows may be inserted as per requirement)

B) Criterion-wise inputs

Criterion I: Curricular Aspects

1. Does the Institution have a stated Vision

	105	v		
Mission	Yes	\checkmark	No	
Values	Yes	\checkmark	No	
Objectives	Yes	\checkmark	No	

2. a) Does the institution offer self-financed?

programme(s) If yes,

- a) How many programmes?
- b) Fee charged per programme

3. Are there programmes with semester system

4. Is the institution representing/participating in the curriculum development/ revision processes of the regulatory bodies?

If yes, how many faculty are on the various curriculum development/vision committees/boards of universities/regulating authority.

5. Number of methods/elective options (programme wise)

D.Ed.	7 methods/ 8 elective
B.Ed.	7 methods/ 2 elective
M.Ed. (Full Time)	2 elective
M.Ed. (Part Time)	
D.S.M.	
D.J.111.	

03	
00	
00	

Yes

 $\sqrt{}$

No

Yes

 V_{00} $\sqrt{N_0}$

Yes √ No

09

SHRI.SHIVAJIRAO DESHMUKH COLLEGE OF EDUCATION

- 6. Are there Programmes offered in modular form


Yes

- 7. Are there Programmes where assessment of teachers by the students has been introduced
- 8. Are there Programmes with faculty exchange/visiting faculty

- 9. Is there any mechanism to obtain feedback on the curricular aspects from the
 - Heads of practice teaching schools
 - Academic peers
 - Alumni
 - Students
 - Employers •
- 10. How long does it take for the institution to introduce a new programme within the existing system?
- 11. Has the institution introduced any new courses in teacher education during the last three years?
 - Yes No √ Number _

01 Year

Yes	\checkmark	No	
Yes	\checkmark	No	



No

 $\sqrt{}$

Number	
	-

Yes

Number

No

√

SHRI.SHIVAJIRAO DESHMUKH COLLEGE OF EDUCATION

- 12. Are there courses in which major syllabus revision was done during the last five years?
- 13. Does the institution develop and deploy action plans for effective implementation of the curriculum?
- 14. Does the institution encourage the faculty to prepare course outlines?
 - Yes √ No

Criterion II: Teaching-Learning and Evaluation


1. How are students selected for admission into various courses?

Yes

- a) Through an entrance test developed by the institution
- Common entrance test conducted by the b) University/Government
- Through an interview c)
- Entrance test and interview d)
- Merit at the qualifying examination e)
- Any other (specify and indicate) f) (If more than one method is followed, kindly specify the weightages

2. Furnish the following information (for the previous academic year): Academic Year 2014-15

a) Date of start of the academic year	21.7.2014
b) Date of last admission	30.9.2014
c) Date of closing of the academic year	28.5.2015
d) Total teaching days	184
e) Total working days	222





_

-√ √

				<u>`</u>					
Programme	Number of students		Reserved		Open				
	М	F	Total	М	F	Total	М	F	Total
D.Ed.I	6	5	11	6	4	10	-	1	1
D.Ed.II	5	11	16	3	7	10	2	4	6
B.Ed.	40	60	100	13	9	22	27	51	78
M.Ed. (Full Time)	17	7	24	6	4	10	11	3	14
M.Ed. (Part Time)	-	-	-	-	-	-	-	-	-

3. Total number of students admitted (2014-15)

Are there any overseas students?
If yes, how many?

Yes	No	\checkmark

- 5. What is the 'unit cost' of teacher education programme? (Unit cost = total annual recurring expenditure divided by the number of students/ trainees enrolled).
 - a) Unit cost excluding salary component
 - b) Unit cost including salary component

32	22/-
27	/811/-

(Please provide the unit cost for each of the programme offered by the institution as detailed at **Question 12** of profile of the institution)

6. Highest and Lowest percentage of marks at the qualifying examination considered for admission during the previous academic session

	Open		Reserved	
Programmes	Highest	Lowest	Highest	Lowest
	(%)	(%)	(%)	(%)
D.Ed. I year	-	-	67.90	67.90
D.Ed. II year	81.70	74.60	78.25	69.95
B.Ed.	76.58	59.67	72.17	61.25
M.Ed. (Full Time)	73.38	69.00	73.46	63.31
M.Ed. (Part Time)	-	-	-	-

7. Is there a provision for assessing students' knowledge and skills for the programme (after admission)?

 \checkmark



8. Does the institution develop its academic calendar?

No

No

```
Yes
```

[]

9. Time allotted (in percentage)

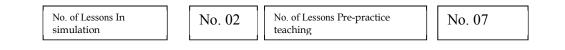
Programme	Theory	Practice Teaching	Practicum
D.Ed.	50.00	15.00	35.00
B.Ed.	50.00	9.16	40.83
M.Ed. (Full Time)	43.07	-	56.93
M.Ed. (Part Time)	-	-	-

- 10. Pre-practice teaching at the institution
 - a) Number of pre-practice teaching days
 - 0b) Minimum number of pre-practice teaching lessons given by each student

11. Practice Teaching at School

11

- a) Number of schools identified for practice teaching
- 3b) Total number of practice teaching days
- c) Minimum number of practice teaching lessons given by each student
- 12. How many lessons are given by the student teachers in simulation and prepractice teaching in classroom situations?











2

2

13. Is the scheme of evaluation made known to students at the beginning of the academic session?

Yes

1	
v	

14. Does the institution provide for continuous evaluation?

No

Yes	\checkmark	No
-----	--------------	----

15. Weightage (in percentage) given to internal and external evaluation

Programmes	Internal	External
D.Ed. I year	44.00%	56%
D.Ed. II year	52%	48%
B.Ed.	55.84%	44.16%
M.Ed. (Full Time)	56.93%	43.07%
M.Ed. (Part Time)	-	-

16. Examinations

a) Number of sessional tests held for each paper

0	2
0	2

- 0b)Number of assignments for each paper
- 17. Access to ICT (Information and Communication Technology) and technology.

	Yes	No
Computers	\checkmark	
Intranet		
Internet	\checkmark	
Software / courseware (CDs)	\checkmark	
Audio resources	\checkmark	
Video resources	\checkmark	
Teaching Aids and other related materials	\checkmark	
Any other (specify and indicate)		

- 18. Are there courses with ICT enabled teaching-learning process?
 - Yes √ No

Number 03

19. Does the institution offer computer science as a subject?

Yes No √

If yes, is it offered as a compulsory or optional paper?

Compulsory	-	Optional
eeinp meerj	_	_ optionin

Criterion III: Research, Consultancy and Extension

1. Number of teachers with Ph. D and their percentage to the total faculty strength



2. Does the Institution have ongoing research projects?


Yes		No	\checkmark
-----	--	----	--------------

If yes, provide the following details on the ongoing research Projects

Funding agency	Amount (Rs)	Duration (years)	Collaboration, if any
Self-Finance			
Pune University &			
Institute			


(Additional rows/columns may be inserted as per the requirement)

3. Number of completed research projects during last three years.



- 4. How does the institution motivate its teachers to take up research in education? (Mark ✓ for positive response and X for negative response)
 - O Teachers are given study leave
 - O Teachers are provided with seed money
 - O Adjustment in teaching schedule
 - O Providing secretarial support and other facilities
 - O Any other specify and indicate

13



Х

5. Does the institution provide financial support to research scholars?

Yes	

\checkmark

6. Number of research degrees awarded during the last 5 years. a. Ph.D. X

Х

- a. Ph.D.
- 7. Does the institution support student research projects (UG & PG)?

Yes

 $\sqrt{}$

8. Details of the Publications by the faculty (Last five years)

No

	Yes	No	Number
International journals	-	V	0
National journals – referred papers Non referred papers	-	V	0
Academic articles in reputed magazines/news papers	-	V	0
Books	_	\checkmark	0
Any other (specify and indicate)	-	\checkmark	0

9. Are there awards, recognition, patents etc received by the faculty?

Yes		No	\checkmark
-----	--	----	--------------

Number 0

10. Number of papers presented by the faculty and students (during last five years):

	Faculty	St	tudent	S
National seminars	15		3	
International seminars	-		-	
Any other academic forum (Workshops,state	18		5	
Level seminars)				

11. What types of instructional materials have been developed by the institution? (Mark \checkmark for yes and X for No.)

Self-instructional materials	\checkmark
Print materials	\checkmark
Non-print materials (e.g. Teaching	
Aids/audio-visual, multimedia, etc.)	
Digitalized (Computer aided instructional materials)	
Question bank	N
Any other (specify and indicate)	X

12. Does the institution have a designated person for extension activities?

Yes	\checkmark	No			
If yes, indic	cate tl	ne nature of the p	ost.		
Full-time		Part-time		Additional charge	\checkmark

13. Are there NSS and NCC programmes in the institution?

Yes	N	Io	Nil
-		-	

No

- 14. Are there any other outreach programmes provided by the institution?
 - Yes

15. Number of other curricular/co-curricular meets organized by other academic agencies/NGOs on Campus



 $\sqrt{}$

16. Does the institution provide consultancy services? No

In case of paid consultancy what is the net amount generated during last three years.

17. Does the institution have networking/linkage with other institutions/ organizations?

Local level	\checkmark
State level	\checkmark
National level	\checkmark
International level	x

Criterion IV: Infrastructure and Learning Resources

1. Built-up Area (in sq. mts.)

5565 sq.m.

2. Are the following laboratories been established as per NCTE Norms?

a)	Methods lab	Yes 🖌	No
b)	Psychology lab	Yes \checkmark	No 🗌
c)	Science Lab(s)	Yes 🗸	No
d)	Education Technology lab	Yes 🗸	No 🗌
e)	Computer lab	Yes 🗸	No
f)	Workshop for preparing		
	teaching aids	Yes 🗸	No

3. How many Computer terminals are available with the institution?

14

- 4. What is the Budget allotted for computers (purchase and maintenance) during the previous academic year?
 - -
- 5. What is the Amount spent on maintenance of computer facilities during the previous academic year?

12000/-

6. What is the Amount spent on maintenance and upgrading of laboratory facilities during the previous academic year?

-

7. What is the Budget allocated for campus expansion (building) and upkeep for the current academic session/financial year?

10000/-

Has the institution developed computer-aided learning packages? 8.

Yes	√	No
-----	---	----

		1
		1
		1

Total number of posts sanctioned 9.

Open		Keser	ved
М	F	М	F
12		2	-
9	-	-	-

р

 \sim

10. Total number of posts vacant Reserved Open М F М F Teaching 2 _ 1 -Non-teaching ----

Teaching

Non-teaching

11. a. Number of regular and permanent teachers (Gender-wise)

Open Reserved F М Μ F

-

Μ

_

Μ

_

-

F

_

F

_

4

_

Lecturers

Readers	M	F
Readers	-	-
D	M	F

-

7

Professors

b. Number of temporary/ad-hoc/part-time teachers (Gender-wise)
--

art time teue	Ope		Reserved	
	М	F	М	F
Lecturers	1	1	-	-
	М	F	М	F
Readers	-	-	-	-
	М	F	М	F
Professors	-	-	-	-

Reserved

Open

Number of teachers from	Same state	14
	Other states	-

12. Teacher student ratio (program-wise)

Programme	Teacher student ratio
D.Ed.	1:10
B.Ed.	1:10
M.Ed. (Full Time)	1:5
M.Ed. (Part Time)	-

13. a. Non-teaching staff

c.

	Permanent	М	F	М	F
		-	-	-	-
	Temporary		F	Μ	F
		9	-	-	-
b. Technical Assistants	Permanent	М	F	М	F
b. Technical Assistants	Permanent	-	-	-	-
	Temporary	М	F	М	F
		-	-	-	-
14. Ratio of Teaching – non-teaching staff					
				2:1	

15. Amount spent on the salaries of teaching faculty during the previous academic session (% of total expenditure)




16.	Is there	an advisory	committee for	r the I	library?
-----	----------	-------------	---------------	---------	----------

Yes ✓ No

17. Working hours of the Library

On working days	7.30 hours
On holidays	When needed
During examinations	9 hours

18. Does the library have an Open access facility



19. Total collection of the following in the library

0	
a. Books	5495
- Textbooks	1226
- Reference books	4269
b. Magazines	-
e. Journals subscribed	37
- Indian journals	
- Foreign journals	16
f. Peer reviewed journals	_
g. Back volumes of journals	Yes
h. E-information resources	
- Online journals/e-journals	Yes
- CDs/ DVDs	Yes
- Databases	10
- Video Cassettes	_
- Audio Cassettes	144

20. Mention the

Total carpet area of the Library (in sq. mts.)	
Seating capacity of the Reading room	-

67 sq.mtr.	
60	
00	

21. Status of automation of Library

Yet to intimate

Partially automated

Fully automated

\checkmark

22. Which of the following services/facilities are provided in the library?

Circulation	√
Clipping	
Bibliographic compilation	1
Reference	1
Information display and notification	1
Book Bank	ا ل
Photocopying	✓
Computer and Printer	1
Internet	√
Online access facility	√
Inter-library borrowing	ا ل
Power back up	٦
User orientation / information literacy	_ √
Any other (please specify and indicate)	

23. Are students allowed to retain books for examinations?

Yes	V	No	
-----	---	----	--

24. Furnish information on the following		
Average number of books issued/returned per d	lay 150	
Maximum number of days books are permitted t	o be retained	
by students	02	
by faculty	04	
Maximum number of books permitted for issue		
for students	02	
for faculty	04	
Average number of users who visited/consulted Ratio of library books (excluding textbooks and b	100	
facility)to the number of students enrolled	1.4	

25. What is the percentage of library budget in relation to total budget of the institution



26. Provide the number of books/ journals/ periodicals that have been added to the library during the last three years and their cost.

		Ι	II		III	
	Number	Total cost (in Rs.)	Number	Total cost (in Rs.)	Number	Total cost (in Rs.)
Text books	83	98235/-	-	29088/-	-	- 30227/-
Other books	600		225		196	- 502277-
Journals/	37	14700/-	37	14700/-	38	19474/-
Periodicals						
Any others specify and indicate	-	-	-	-	-	-
(Additional rows/columns may be ins	serted as per	r requirement))		-	-

Criterion V: Student Support and Progression

1. Programme wise "dropout rate" for the last three batches

Programmes	2012-2013	2013-2014	2014-2015
D.Ed.I Year	03	-	03
D.Ed.II Year	-	-	-
B.Ed.	01	01	-
M.Ed. (Full	-	01	-
Time)			
M.Ed. (Part	-	-	-
Time)			

Does the Institution have the tutor-ward/or any similar mentoring system?
Yes v No

If yes, how many students are under the care of a mentor/tutor?

3. Does the institution offer Remedial instruction?

V

Yes

4. Does the institution offer Bridge courses?

No

5. Examination Results during past three years (provide year wise data)

	UG			PG			M. Phil		
	Ι	II	III	Ι	II	II	Ι	II	III
						Ι			
Pass percentage	38	28	10	01	08	05	-	ł	-
Number of first	17	14	36	19	09	11	-	-	-
classes									
Number of	02	-	01	01	01	-	-	-	-
distinctions									
Exemplary	-	-	-	-	-	-	I	I	-
performances									
(Gold Medal and university ranks)									

6. Number of students who have passed competitive examinations during the last three years (provide year wise data)

jeur mise data)	1		III
NET	-	-	-
SLET/SET	-	-	-
Any other (specify and indicate)	-	-	-

7. Mention the number of students who have received financial aid during the past three years-

B.Ed. Course

Financial Aid	2012-2013	2013-2014	2014-2015
Merit Scholarship	-	-	-
Merit-cum-means	-	-	-
scholarship			
Fee concession	-	-	-
Loan facilities	-	-	-
Any other specify and	24	11	29
indicate			
Govt. Scholarship			

(Additional rows may be inserted as per requirement)

M.Ed. Course

Financial Aid	2012-2013	2013-2014	2014-2015
Merit Scholarship	-	-	-
Merit-cum-means	-	-	-
scholarship			
Fee concession	-	-	-
Loan facilities	-	-	-
Any other specify and	14	15	20
indicate			
Govt. Scholarship			

8. Is there a Health Centre available in the campus of the institution?

Yes	1	No	
-----	---	----	--

Does the institution provide Residential accommodation for: 9.

		Faculty		Ye	s √	N	Jo				
					· · · · · · · · · · · · · · · · · · ·			s √	N	Io	
10. I	Does the	e inst	itutio	n prov	ide	Hostel facility for its	stuc	lents	?		
	Yes	1	No								
Ι	f yes, n	umbe	er of s	tudent	s re	siding in hostels					
						Men	-				
	Women -										
11. I	Does the	e inst	itutio	n prov	ide	indoor and outdoor	spor	ts fac	iliti	es?	
						Sports fields		Yes	√	No	
				In	doc	or sports facilities		Yes	1	No	

Sports fields	Yes	1	No	
Indoor sports facilities	Yes	1	No	
Gymnasium	Yes		No	1

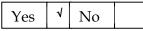
12. Availability of rest rooms for Women




13. Availability of rest rooms for men

Yes	1	No	

14. Is there transport facility available?



15. Does the Institution obtain feedback from students on their campus experience?



16. Give information on the Cultural Events (Last year data) in which the institution participated/organized.

	Organized			Pa	articipate	ed
	Yes	No	Number	Yes	No	Number
Inter-collegiate	-	-	-	-	-	-
Inter-university	-	-	-	-	-	-
National	-	-	-	-	-	-
Any other (specify and indicate)	-	-	-	-	-	-

(Excluding college day celebration)

17. Give details of the participation of students during the past year at the university, state, regional, national and international sports meets.

	Participation of students	Outcome
	(Numbers)	(Medal achievers)
State	-	-
Regional	-	-
National	-	-
International	-	-

18. Does the institution have an active Alumni Association?

Yes	√	No	
-----	---	----	--

If yes, give the year of establishment

2014-15

19. Does the institution have a Student Association/Council?

Yes	1	No
oes the in	stitut	ion regularly p
Yes	√	No

20. Does the institution regularly publish a college magazine?

N N

.

No

21. Does the institution publish its updated prospectus annually?

Yes

22. Give the details on the progression of the students to employment/further study (Give percentage) for last three years

	2012-13	2013-14	2014-15
	(%)	(%)	(%)
Higher studies	5%	10%	5%
Employment (Total)	5%	10%	5%
Teaching	10%	20%	10%
Non-teaching	-	-	01%

No

23. Is there a placement cell in the institution?

√ Yes

If yes, how many students were employed through placement cell during the past three years.

2012-2013	2013-2014	2014-2015
5	10	16

24. Does the institution provide the following guidance and counselling services to students? Yes

No

- Academic guidance and Counseling
- Personal Counseling

J

Career Counseling •

Criterion VI: Governance and Leadership

 Does the institution have a functional Internal Quality Assurance Cell (IQAC) or any other similar body/committee

Yes	\checkmark	No	
-----	--------------	----	--

2. Frequency of meetings of Academic and Administrative Bodies: (last year)

Governing Body/management	02
Staff council	02
IQAC/or any other similar body/committee	02
Internal Administrative Bodies contributing to quality improvement of the institutional processes. (mention only for three most important bodies)	02

3. What are the Welfare Schemes available for the teaching and non-teaching staff of the institution?

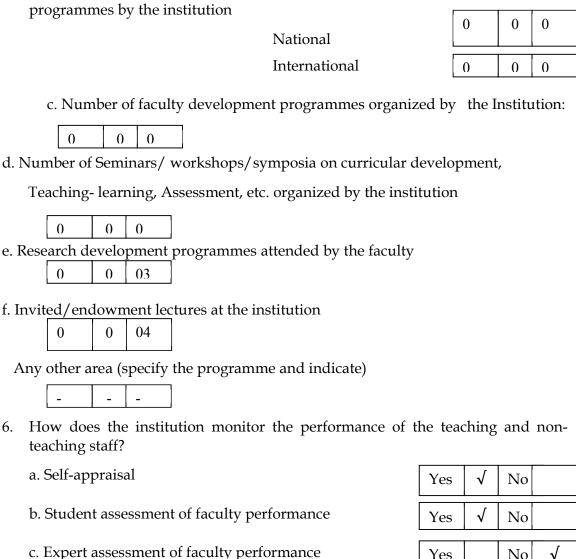
Loan facility	Yes	\checkmark	No	
Medical assistance	Yes	\checkmark	No	
Insurance	Yes		No	\checkmark
Other (specify and indicate)	Yes	\checkmark	No	

4. Number of career development programmes made available for non-teaching staff during the last three years

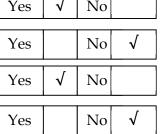
2012-13	2013-14	2014-15
_	01	02

- 5. Furnish the following details for the past three years
 - a. Number of teachers who have availed the Faculty Improvement Program of the UGC/NCTE or any other recognized organization

b. Number of teachers who were sponsored for professional development programmes by the institution



- d. Combination of one or more of the above
- e. Any other (specify and indicate)



7. Are the faculty assigned additional administrative work?

Yes No $\sqrt{}$

If yes, give the number of hours spent by the faculty per week

8. Provide the income received under various heads of the account by the institution for previous academic session

Grant-in-aid	-
Fees	3098265/-
Donation	-
Self-funded courses	
	-
Any other (specify and indicate)	-

9. Expenditure statement (for last two years)

B.Ed.Course

	2013-14	2014-15
Total sanctioned Budget	3380350	3759450
% spent on the salary of faculty	88.65	81.84
% spent on the salary of non-teaching employees		
% spent on books and journals	0.70	0.86
% spent on developmental activities (expansion of	-	-
building)		
% spent on telephone, electricity and water	0.58	0.33
% spent on maintenance of building, sports facilities,	-	-
hostels, residential complex and student amenities,		
etc.		
% spent on maintenance of equipment, teaching aids,	0.10	0.12
contingency etc.		
% spent on research and scholarship (seminars,	0.10	0.10
conferences, faculty development programs, faculty		
exchange, etc.)		
% spent on travel	1.49	1.00
Any other (specify and indicate)	15.31	18.72
Total expenditure incurred	106.93	102.07

M.Ed.Course

	2013-14	2014-15
Total sanctioned Budget	1112500	1178300
% spent on the salary of faculty	67.87	86.24
% spent on the salary of non-teaching employees		
% spent on books and journals	5.02	-
% spent on developmental activities (expansion of	8.63	8.15
building)		
% spent on telephone, electricity and water	0.24	0.11
% spent on maintenance of building, sports facilities,	-	-
hostels, residential complex and student amenities,		
etc.		
% spent on maintenance of equipment, teaching aids,	0.15	5.27
contingency etc.		
% spent on research and scholarship (seminars,	-	0.10
conferences, faculty development programs, faculty		
exchange, etc.)		
% spent on travel	1.32	0.4
Any other (specify and indicate)	35.07	23.77
Total expenditure incurred	118.3	124.04

10. Specify the institutions surplus/deficit budget during the last three years? (specify the amount in the applicable boxes given below)

B.Ed.Course

	S <u>urplus in Rs.</u>	Deficit in Rs			
2012-13	-	175319/-			
2013-14	-	235409/-			
2014-15	-	112309/-			
M.Ed.Course					
M.Ed.Cours	se				
	se Surplus in Rs	Deficit in Rs.			
		Deficit in Rs. 184615/-			

11. Is there an internal financial audit mechanism?

	Yes	✓	No	
30				

12. Is there an external financial audit mechanism?

Y	es

√

13. ICT/Technology supported activities/units of the institution:

No

Administration	Yes	V	No	
Finance	Yes	V	No	
Student Records	Yes	V	No	
Career Counselling	Yes	V	No	
Aptitude Testing	Yes	V	No	
Examinations/Evaluation/	Yes	1	No	
Assessment	L		I	
Any other (specify and indicate)				

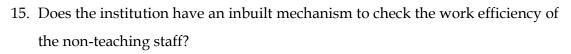
14. Does the institution have an efficient internal co-ordination and monitoring mechanism?

Yes	V	No

No

No

No





16. Are all the decisions taken by the institution during the last three years approved by a competent authority?

Yes 🗸	
-------	--

17. Does the institution have the freedom and the resources to appoint and pay temporary/ ad hoc / guest teaching staff?

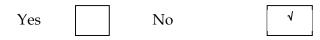
Yes



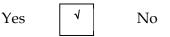
18. Is a grievance redressal mechanism in vogue in the institution?

a) for teachers	√ \
b) for students	1
c) for non - teaching staff	√
e, for none touching out	

19. Are there any ongoing legal disputes pertaining to the institution?



20. Has the institution adopted any mechanism/process for internal academic audit/quality checks?



the	institution	sensitised	to	modern	managerial	concents	C

21. Is the institution sensitised to modern managerial concepts such as strategic planning, teamwork, decision-making, computerisation and TQM?

Yes	V	No

Criterion VII: Innovative Practices

Yes

1. Does the institution has an established Internal Quality Assurance Mechanisms ?

V

2. Do students participate in the Quality Enhancement of the Institution?

No

Yes	V
-----	---

No

3. What is the percentage of the following student categories in the institution?

	Category	Men		Men		%	Women		%
		B.Ed.	M.Ed.		B.Ed.	M.Ed.			
а	SC	06	04	8.06	04	03	4.84		
b	ST	-	-	-	-	-	-		
С	OBC	07	02	7.26	05	01	4.84		
d	Physically	-	-	-	-	-	-		
	challenged								
e	General Category	27	11	30.65	51	03	43.55		
f	Rural	25	10	28.23	43	04	37.90		
g	Urban	15	09	19.35	17	04	16.54		
h	Any other	-	-	-	-	-	-		
	(specify)								

	Category	Teaching	%	Non-teaching	%
		staff		staff	
a	SC	01	7.69	01	11.11
b	ST	-	-	-	-
С	OBC	-	-	-	-
d	Women	-	-	-	-
e	Physically	-	-	-	-
	challenged				
f	General Category	8+1	69.23	08	88.89
g	Any other	-	-	-	-
_	(specify)				

4. What is the percentage of the staff in the following category ?

4. What is the percentage incremental academic growth of the students for the last two batches?

B.Ed-Course

Category	At Admission		On completion of the course	
	Batch I	Batch II	Batch I	Batch II
	2013-2014	2014-2015	2013-2014	2013-2015
SC	49.53	56.00	74.16	76.08
ST	00	00	00	00
OBC	51.53	49.12	56.00	61.53
Physically	00	00	00	00
challenged				
General	53.22	54.00	66.22	70.00
Category				
SBC	67.28	54.13	62.81	59.41
NT	49.12	52.00	62.41	59.50

M.Ed Course

Category	At Admission		On completion of the course		
	Batch I	Batch II	Batch I	Batch II	
	2013-2014	2014-2015	2013-2014	2013-2015	
SC	65.00	76.00	72.84	79.13	
ST	00	00	00	00	
OBC	46.00	52.02	00	65.23	
Physically	00	00	00	00	
challenged					
General	66.58	55.12	68.32	78.38	
Category					
SBC	00	00	00	00	
NT	59.25	66.23	62.15	74.04	